

Model: DGC-440

Powered by CUMMINS





DIESEL GENERATING SET 400/230V-50Hz-3Phase

PERFORMANCE DATA:			
Model Rated	DGC-440		
Alternator Brand:	STAMFORD S4L1D-F41		
Diesel Engine Brand:	CUMMINS	6ZTAA13-G4	
Power (ESP)	KVA/KW	440/352	
Power (PRP)	KVA/KW	400/320	
Phases		3	
Starter Voltage	V	400	
Rated Current	А	635	
Rated rotation speed	r/min	1500	
Power Factor		0.8	
Fuel Consumption	Liter/hour	91.4L/h	
Fuel Tank Capacity	Liter	Open Type: 468	
		Silent Type: 632	
Noise level	dB(A)@7m	Silent Type: : ≤78	

Prime Power (PRP):


According to ISO 8528-1:2018, Prime power is the maximum power which a generating set is capable of delivering continuously whilst supplying a variable electrical load when operated for an unlimited number of hours per year under the agreed operating conditions with the maintenance intervals and procedures being carried out as prescribed by the manufacturer. The permissible average power output (Ppp) over 24 h of operation shall not exceed 70 % of the PRP

Emergency Standby Power (ESP):

According to ISO 8528-1:2018, Emergency standby power is the maximum power available during a variable electrical power sequence, under the stated operating conditions, for which a generating set is capable of delivering in the event of a utility

power outage or under test conditions for up to 200 h of operation per year with the maintenance intervals and procedures being carried out as prescribed by the manufacturers. The permissible average power output over 24 h of operation shall not exceed 70 % of the ESP.

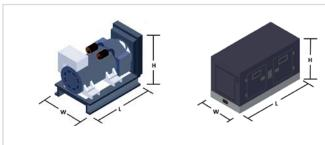




Duragen Company with quality certification ISO 9001 and only Stamford's authorized distributor in Thailand

STANDARDS:

Generator Set: GB/T2820-2009, ISO8528



DIMENSIONS AND WEIGHT:		
GEN-Set	Dimension (L*W*H)	Weight
Open Type	3205mm x1360mm x1995mm	
Silent Type	4786mm x1356mm x2537mm	

CONFIGURATION:

Standard: Engine, alternator, cooling system, Base frame (excluding fuel tank), shock absorber, air inlet system, control box (including mains floating charge), plastic fan blades (when the engine and water tank do not bring).

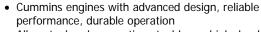
Optional: Base frame (including fuel tank), water jacket heater, fuel water separator, fuel heater, fuel level sensor (only supporting under frame tank), switch box (with switch), power switch, the water level sensor, motor anti condensation heater, automatic fueling system (only supporting base frame including fuel tank), battery frame.

Accessories: Silencer, bellow, exhaust silencing system accessories (with the matching engine), regular battery, starting cord assembly, data of gen-set, random tool (with the matching engine



ENGINE SPECIFICATION: CUMM	INS
Model	6ZTAA13-G4
Engine speed Rated	1500 RPM
Cylinder /Arrangement	6 / L
Displacement	13.0 L
Bore and Stroke	130mm×163mm
Compression ratio	17:1
Max. stand by power at rated RPM	415 KW
Frequency regulation, steady state	
Governor: type	Electrical
Aspiration and Cooling	Turbocharged & After cooler
Exhaust System	
Exhaust gas flow	30.6Kg/min
Exhaust temperature	668°C
Max back pressure	13kPa

. a.c Joseph	
Fuel consumption100% (of the Prime Power)	91.4 L/h
Fuel consumption 75% (of the Prime Power)	66.8 L/h
Fuel consumption 50% (of the Prime Power)	44.3 L/h
Fuel consumption 25% (of the Prime Power)	95.8 L/h
Oil System	
Total oil capacity w/filters	45.42 L
Air intake	
Engine air flow	29.2m3 L/s
Coolant System	
Radiator & engine capacity	23.1 L
Max water temperature	102 °C
Thermostat	82-94°C



- Alloy-steel and connecting steel-lever, high durability
- High combustion efficiency and low fuel consumption, work continuously
- P/T pump injection technology, low cost, completely combustion



Fuel System

- BS-5514, DIN-6271, ISO-3046

Note: All data sheets for reference only and subject to change without prior notice



ALTERNATOR SPECIFICATION: STAMFORD		
Туре	S4L1D-F41	
Number of phase power	3	
Factor (Cos Phi)	0.8	
Pole	4	
Bearing	1	
Coupling	Direct	
Exciter type	Self Excited	
Insulation: Class, Temperature rise	H / H	
Degree of protection	IP23	
AVR model	AS440	
Altitude	≤1000m	
Winding Pitch	2/3	
Winding Leads	12	

FEATURES

- Utilizing wire-wound* (random-wound) technology
- Environment alternators are the industrial benchmark for all generator set configurations.
- Brushless excitation with AVR
- IP21, IP22, IP23, IP44 enclosure protection,
- The ideal solution for marine/offshore, UPS, telecoms, basic and advanced protection, construction and other continuous or standby power applications.

STANDARDS

- GB755, BSEN60034, BS5000-3, VDE0530, IEC34, CSAC22.2-10, BSENISO9001, IB100, AS1359, IEC 60034-1, NEMA MG-1 22, 32 & 33, ISO 8528-3, EN 61000-6-2 and 6-4
- All alternators are manufactures in IOS 9001 and ISO 14001 environments.



STAMFORD | AvK



CONTROL PANEL	
MODEL:	DSE 7320
	AUTO START & AUTO MAINS FAILURE CONTROL MODULES
DIMENSION	OVERALL 240mm x 181mm x 42mm (9.4" x 7.1" x 1.6")
PANEL CUT-OUT	220mm x 160mm (8.7" x6.3")
WEIGHT	400a (0.4ka)



KEY FEATURES

- 4-Line back-lit LCD text display
- Five key menu navigation
- Front panel editing with PIN protection
- Customizable status screens
- Power save mode
- Support for up to three remote display units
- 9 configurable inputs
- 8 configurable outputs
- Flexible sender inputs
- Configurable timers and alarms
- 3 configurable maintenance alarms
- Multiple date and time scheduler
- Configurable event log (250)
- Tier 4 CAN engine support
- Advanced SMS messaging (additional external modem required)
- Start & stop capability via SMS messaging
- Additional display screens to help with modem diagnostics
- Idle control for starting & stopping.
- DSENet® expansion compatible
- Integral PLC editor
- Easy access diagnostic page
- CAN and Magnetic Pick-up/Alt. sensing
- Fuel usage monitor and low fuel alarms
- Charge alternator failure alarm
- Manual speed control (on compatible CAN engines)
- Manual fuel pump control
- Engine exerciser
- "Protections disabled" feature
- kW & kV Ar protection
- Reverse power (kW & kV Ar) protection

- LED and LCD alarm indication
- Power monitoring (kW h, kV Ar, kVAh, kVAr h)
- Load switching (load shedding and dummy load outputs)
- Automatic load transfer (DSE7320)
- Unbalanced load protection
- Independent Earth Fault trip
- True dual mutual standby with load balancing timer (DSE7310 only)
- USB connectivity
- Backed up real time clock
- Fully configurable via DSE Configuration Suite PC software
- Configurable display languages
- Remote SCADA monitoring via
- DSE Configuration Suite PC software
- User selectable RS232 and RS485 communications
- Configurable Gencom pages

KEY BENEFITS

- 132 x 64 pixel ratio display for clarity
- Real-time clock provides accurate event logging
- Multiple date and time scheduler
- Set maintenance periods can be configured to maintain optimum engine performance
- Ethernet communications (via DSE860/865 modules), provides advanced remote monitoring at low cost
- Modules can be integrated into building management systems(BMS)
- Increased input and output expansion capability via DSENet®
- License-free PC software
- IP65 rating (with supplied gasket) offers increased resistance to water ingress
- PLC editor allows user configurable functions to meet specific application requirements.

STANDARD CONTROL FUNCTIONS ENGINE

- Coolant Temperature
- Oil Pressure (RSI or Bar)
- Oil Temperature
- Running Time
- Engine Battery Volts
- Engine Speed
- Fuel Level

AC GENERATOR

- AC Voltage (ph-ph) and (ph-N)
 - DC Voltage*
- Current (Amps)
- Frequency (Hz)
- Load (KW, KVA, KVAr, KWh, KVA h, KVAr h)
- Phase Sequence

WARNING/SHUTDOWN WITH COMMON LED INDICATION OF

- Over / Under speed shutdown
- Low oil pressure warning and
- shutdown
- High coolant temperature
- Fail to start (Over crank) shutdown
- Over Current warning
- Over / Under voltage
- Over / Under frequency
- Low / High battery voltage
- Emergency stop
- KW Overload









